

Vol.16 No.4 | Dec, 2022

Submit :

Accept:

Publish:

18/08/2022

25/12/2022

31/12/2022

DIGITAL MARKETING AND PRODUCT QUALITY ON CONSUMER LOYALTY OF EMBROIDERY AND EMBROIDERY PRODUCTS

Rina Susanti^{*1)}, Deni Amelia²⁾ ^{1,2} Universitas Putra Indonesia YPTK Padang * Corresponding Email: <u>rina susanti@upiyptk.ac.id</u>

Abstract

This study intends to examine the mediating effect of consumer satisfaction on the influence of digital marketing and product quality on consumer loyalty. We distributed 100 questionnaires and all of them were returned and usable. The hypothesis was tested using Partial Least Squares Structural Equation Modeling (PLS-SEM) which managed to reveal that digital marketing and product quality have a positive and significant effect on customer satisfaction; digital marketing, product quality and customer satisfaction have a positive and significant effect on customer satisfaction has a positive and significant mediating effect on the effect of digital marketing and product quality on consumer loyalty. This study intends to identify consumer loyalty and its determinants in UMKM actors in Bukittinggi. This is because there were only a few previous studies on embroidery and embroidery UMKM actors, Therefore, this study offers a theoretical basis for further studies and practical implications for business actors.

Keywords: Digital Marketing, Product Quality, Consumer Satisfaction, Consumer Loyalty, UMKM

http://publikasi.lldikti10.id/index.php/jit

DOI: https://doi.org/10.22216/jit.v16i4

PAGE 739-753



JURNAL IPTEKS TERAPAN Research of Applied Science and Education V16.i4 (739-753)

E-ISSN: 2460-5611

INTRODUCTION

Entering the post-pandemic New Normal Era, Indonesia's economic recovery is still being carried out. The pandemic in early 2020 caused the economic performance of countries around the world including Indonesia to decline. At the beginning of the first quarter of 2020 the growth rate only reached 2.97% and decreased significantly in the second quarter of 2020 with a growth of minus 5.32% (Central Bureau of Statistics, 2021). The UMKM sector is one of the sectors affected by the Covid-19 pandemic (Susanti et al., 2022). The impact felt by business actors or companies is a decrease in purchasing power or consumer buying interest in products, a decrease in profits and even some companies have lost money due to the pandemic (Arif and Syahputri, 2021). In the study by Kurnia and Rifani (2020) stated that there was a change in purchasing behavior due to the Covid-19 pandemic. Consumers make more purchases online than offline. This also affects the sales of UMKM players. Another impact is that the number of workers who have lost their jobs has increased (Pakpahan, 2020).

The research concluded that in order to survive and develop business in the new normal era, UMKM actors must take advantage of the convenience of accessing the internet that exists today, but according to Novita et al. (2022) the ease of accessing the internet has not reached the maximum for UMKMs. This is because not all regions have internet access and there are still many UMKMs who do not understand technology and digital marketing strategies. Yet according to Sukarnoto al. (2021)technological et developments are basically able to make the link between producers and conversely consumers closer, if business actors are not prepared the worst risk is that they will lose consumers. Thus, the reasons why UMKMs need to make changes to marketing strategies using digital marketing are getting stronger, as stated by Lye and Santoso (2021) that digital marketing communication models can speed up the process of delivering information to customers. Sudaryo et al., (2020) stated that digital marketing plays a very important role in reaching consumers in a timely, personal and relevant manner. Digital marketing services allow companies or business actors to interact intensely with consumers which builds positive relationships for personalization levels and at the same time reduces costs proportionally. This service can also be accessed by displaying new information including brands, time to buy products and use them (Ilyas et al., 2021).

The use of digital marketing affects consumer satisfaction because it provides basic benefits to consumers such as obtaining information about products provided in the form of social networks (Hilton et al., 2022). The use of digital marketing makes it easier for consumers to find out about the

LLDIKTI Region X





products and services offered. Consumers will feel that their expectations are met by buying products from business actors after easily recognizing the products offered through digital marketing. Consumers will also find it easier to recognize products or services so they want to recommend them to others.

According to Adam et al. (2020) the way consumers think about products and brands can be influenced by brand recognition through social media platforms which in turn affects satisfaction. In addition, digital marketing can also affect loyalty (Tobing et al., 2021; Ayuni et al., 2019; Kotler et al., 2017). Research (Adam et al., 2020) states that using the internet and online media provides interactional and transactional benefits. Online media makes a positive contribution to increasing consumer loyalty. Digital marketing helps businesses tell about their product designs, what services they provide and the latest products they have. Thus, consumers can better understand the product, and direct consumers to the loyalty stage.

Product quality is another important factor that must be considered by business actors when selling a product because a product is said to have good/bad quality from the point of view of the consumer, not the producer. Product quality is one of the spearheads in achieving consumer satisfaction levels. According to Mooradian et al. (2014), consumers will pay more for goods and services that have higher quality. Business

actors must maintain the quality of their products and improve quality so that the products they sell are much better than what consumers expect (Timo et al., 2019). In the research by Hilaliyah et al. (2017), Kotler stated that in increasing competition business actors must also provide and produce the best products and be able to meet consumer tastes that continue to grow and change.


Rua et al. (2020) proved that there a positive influence between is product quality on consumer satisfaction, which means that when companies or business actors improve the quality of their products, it will increase consumer satisfaction with these products. Apart from influencing consumer satisfaction, product quality has been shown to have an effect on consumer loyalty (Mahsyar and Surapati, 2020; Taufik et al., 2022). In Grace et al's research. (2021) stated that one way to increase consumer loyalty is to improve product quality, because product quality is the main input (Lovelock et al., 2016). Opinion of Sambo et al. (2022) stated that the profitability obtained by companies largely and solely depends on product quality which ultimately leads to consumer satisfaction and an increase in sales volume through loyalty.

The satisfaction factor is one that can influence consumer loyalty. Satisfaction is directly proportional to the level of product sales, but if consumer satisfaction is low then the level of product sales will be hampered even if ignored it will kill

LLDIKTI Region X



This work is licensed under a Creative Commons Attribution 4.0 International License



the company. Thus the success of the company lies in whether or not the company is able to satisfy its customers. Hilaliyah et al. (2017) stated that one of the characteristics of high customer satisfaction is that consumers will be loyal or loyal to the product and the company for longer. In a study conducted by Fahrika et al. (2019) proved that there is а significant influence between consumer satisfaction and consumer loyalty. Consumers who are satisfied with the products they use influence their desire to use products from the same seller now and in the future. Increasing consumer satisfaction has an impact on increasing consumer loyalty.

The role of the mediating influence of consumer satisfaction on relationship between the digital marketing and product quality and consumer loyalty is very important to competition guarantee the and performance of UMKMs. Although until now there has been no integral and comprehensive research on the relationship between digital marketing, product quality, customer satisfaction and loyalty in embroidery and embroidery products. On the other hand, this relationship is very important to ensure competition and performance. good UMKM Therefore, this study will examine the effect of digital marketing and product quality on consumer loyalty embroidery and embroidery for products with consumer satisfaction as the mediating variable.

RESEARCH METHODS

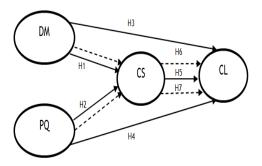


Figure 1. Research Model/Conceptual Framework

This is research that uses scientific quantitative methods associated with a positive paradigm to hypotheses. research test The questionnaire was selected as an instrument in collecting data that the researchers collected from each sample, which were embroidery and embroidery UMKM customers in Bukittinggi consisting of Rumah Bintang Embroidery and Embroidery, Ve Embroidery and Embroidery, and Embroidery and Embroidery Putri Ayu, and then the research hypothesis tested using the general statistical software Smart PLS3. As stated earlier, this study aims to examine the causal effect between three constructs namely: digital marketing, product quality, customer satisfaction and purchasing decisions Digital marketing variables are measured by adapting research from Alwan and Alshurideh (2022) using a five-item scale. Measurement of product quality variables is measured by adapting the measuring instrument from Rua et al. (2020), the consumer satisfaction variable is measured by adapting the measuring instrument from the study

742

LLDIKTI Region X





JURNAL IPTEKS TERAPAN Research of Applied Science and Education V16.i4 (739-753)

E-ISSN: 2460-5611

and embroidery business

specifications I wanted

I bought products from

this embroidery and

because they worked the

Long lasting embroidery

and embroidery products

This embroidery and embroidery product has

good finishing and is

These embroidery and

embroidery products take

The designs of these

embroidered products are more attractive than other

model is more interesting than other products

has undergone many

These embroidery and

have undergone quality

This bamboo embroidery and embroidery product is characterized by beautiful and attractive

These embroidery and embroidery products are very easy to spot

This embroidery and embroidery product is very easy to say

model

embroidery products is to

embroidery products are well known or famous

This embroidery and embroidery product is a favorite product in the

I am satisfied with the

I am satisfied with the

of

embroidery product

of

of

and

and

this

and

this

and

business

a long time to replace

This embroidery

way I wanted them to

the

business

and

ery and product

of

and products

products

matched

embroidery

durable

embroidery

products

embroidered

Verification

embroidery

changes

changes

colors

This

embroidery

my liking

Embroidery

community

embroiderv

quality

quality

embroiderv

embroidery

embroidered

embroidered

PQ3

PQ4

PO5

PQ6

PQ7

PQ8

PQ9

PQ10

PO11

PQ12

PQ13

PQ14

PQ15

PO16

CS1

CS2

of Rua et al. (2020). Meanwhile, consumer loyalty is measured by adapting research (Sambo et al., 2022).

This study also conducted an analysis using a cross-sectional research approach. Data were evaluated by confirmatory factor analysis and structural equation modeling using Smart PLS4. Analysis of the validity and moderation of the measurement model was also evaluated using the Smart PLS4 program. Hypotheses are tested, and then the results are discussed and discussed.

RESULTS

Variable	Indicators	Description	
Digital	DM1	Social media marketing	
Marketing		provides a wide range of	
		product feedback and	
		information and helps in	
		finding the best products	
	DM2	Social media platforms	
		offer good quality	
		information about	
		brands/businesses	
	DM3	Social media channels	
		also provide detailed	
		methods when using	
		online media and	
		marketing tools	
	DM4	Electronic WOM acts as	
		a tool to make product	
		comparisons before	
		shopping online	
	DM5	Electronic WOM	
		provides a differentiated	
		customer experience and	
		exchange of opinions	
		through brand social	
		networks	
	DM6	Electronic WOM	
		facilitates shopping	
		activities and product	
		evaluation and brand	
	DO1	awareness	Consumer
Product quality	PQ1	The products I bought at	Satisfactio
		this embroidery and	
		embroidery business met	
		the quality standards I wanted	
	PQ2	The products that I	
	1 Q2	bought at this embroidery	
		bought at this embroidery	

LLDIKTI Region X





JURNAL IPTEKS TERAPAN Research of Applied Science and Education V16.i4 (739-753)

E-ISSN: 2460-5611

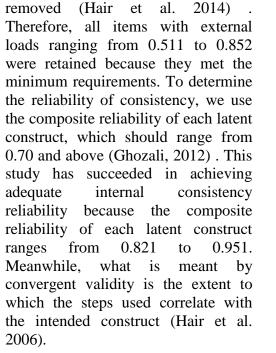
		service		
	CS3	I am satisfied with the price of this embroidery		
	CS4	and embroidery product Overall I am satisfied with this embroidery and		
Consumer	CL1	embroidery venture I made repeat purchases more than 10 times		
Loyalty	CL2	I have increased my purchase of this product because of its unmatched		
	CL3	quality I have recommended this product to more than 2		
	CL4	people I believe these embroidery and		
	CL5	embroidery products deserve my loyalty In the past year, my level of loyalty to this embroidery and		
	CL6	embroidery product has grown stronger Embroidered and embroidered products value consumers and		
	CL7	maintain the quality of their consumer appearance I have been a consumer of embroidery and embroidery for more than		
	CL8	3 years Opportunities to		
	CL9	repurchase from the offers that embroidery		
	CL10	and embroidery products provide are amazing My intention to		
		repurchase cannot be changed by the existence of competing products		
		because they have good quality standards		
		I am very satisfied with this embroidery and		
		embroidery product, I will not look for other alternative products		
Table 1	Indicato	rs/Measurement		
	. mulcalo			

Items

Measurement Model

The reliability of the individual items of each construct was carried out by adjusting the standards adopted from the rule of thumb that items with a loading below 0.4 should be

LLDIKTI Region X



constructs	Item	Loading	Composit	AVE
	s	s	e	
			Reliability	
Digital	DM1	0.632		
Marketing	DM2	0.797		0.52
	DM3	0.769	0.821	0.52
	DM4	0.779	0.821	5
	DM5	0.678		
	DM6	0.679		
Product	PQ1	0.561		
quality	PQ2	0.743		
	PQ3	0.786		
	PQ4	0.795		
	PQ5	0.782		
	PQ6	0.772		
	PQ7	0.721		
	PQ8	0.704		
	PQ9	0.714		
	PQ10	0.571		0.56
	PQ11	0.596	0.926	5
	PQ12	0.574		
	PQ13	0.641		
	PQ14	0.509		
	PQ15	0.690		
	PQ16	0.657		
Consumer	CS1	0.801		
Satisfactio	CS2	0.838	0.842	0.67
n	CS3	0.828	0.842	7
	CS4	0.824		
Consumer	CL1	0.848		
Loyalty	CL2	0.822		0.63
	CL3	0.834	0.940	
	CL4	0.845		8
	CL5	0.803		
	CL6	0.769		





E-ISSN: 2460-5611

CL7	0.720
CL8	0.696
CL9	0.808
CL10	0.827

Table 2. Items Loading, Composite Reliability, and Average Variance Extracted (AVE)

DM=DigitalMarketing,PQ=ProductQuality,CS=CustomerSatisfaction,CL=CustomerLoyalty

Convergent validity is the extent to which the measures used correlate with the intended construct (Hair et al. 2006). Convergent validity was assessed by determining the Extracted Average Variance (AVE) of each latent construct; we adopted a rule of thumb that the AVE should be from 0.5 and above (Fornell and Larcker 1981). These studies attained sufficient convergent validity with AVE ranging from 0.527 to 0.70.

constructs	CL	CS	DM	PQ
CL	0.799			
CS	0.524	0.823		
DM	0.468	0.446	0.725	
PQ	0.602	0.616	0.392	0.682
Table 2 Description of Validity				

Table 3. Descriminant Validity

Discriminant validity is the extent to which certain latent constructs may not be correlated with other latent constructs. We use the square root of the AVE of each latent construct to determine discriminant validity; we adopted the rule of thumb stating that the square root of the AVE of each latent construct must be greater than its correlation and its correlation with other constructs (Fornell and Larcker 1981). This study has been successful in achieving sufficient discriminant validity since the square root of the AVE of each latent construct is greater than its correlation and the correlation with other constructs.

Hypothesis test

Table 3 shows the hypothesis testing results from the structural model. For H1 and H2, we investigate the effect of digital marketing and product quality on satisfaction. The results show that digital marketing and product quality have a positive and significant effect on customer satisfaction. Hypotheses H $_3$, H $_4$ and H 5, we investigate the effect of digital marketing, product quality and consumer satisfaction on consumer loyalty. The results show that digital marketing, product quality and customer satisfaction have a positive and significant effect on customer loyalty. For H6 and H7, customer satisfaction is a partial mediation between digital marketing and product quality on consumer loyalty.


Hypothe	Bet	SE	Т	P-	Decisio
sis	as		Statisti	Valu	n
			cs	e	
DM ->	0.24	0.05	4,273	0.00	Support
CS	2	7		0	ed
PQ -> CS	0.52	0.05		0.00	Support
	2	8	9,071	0	ed
DM ->	0.27	0.06		0.00	Support
CL	4	1	4,520	0	ed
PQ ->	0.49	0.04	10,496	0.00	Support
CL	4	7		0	ed
CS -> CL	0.16	0.07	2,303	0.02	Support
	9	3		1	ed
DM ->	0.04	0.02		0.04	Support
CS -> CL	1	0	2.045	1	ed
PQ -> CS	0.08	0.04		0.03	Support
-> CL	8	3	2,071	8	ed
<i>Note:</i> ***	Signific	ant at	0.01**sig	nificant	at 0.05,
*significant at 0.1.					

Table 4. Hypothesis Testing

This study intends to examine the mediating effect of consumer

LLDIKTI Region X





satisfaction on the influence of digital marketing and product quality on consumer loyalty. The results of the data analysis show that digital marketing has a positive and significant effect on consumer satisfaction. This finding is supported by previous research (Järvinen and Karjaluoto, 2015 ; Dwivedi et al. 2020). This requires that consumers who perceive digital marketing positively are able to support the realization of consumer satisfaction. This is of course related to consumers' reasons that digital marketing facilitates the reach of business actors to consumers. Digital marketing also accelerates interaction with consumers and takes place in two directions between businesses and consumers. The research results also prove that product quality has a positive and significant effect on consumer satisfaction. As shown in previous research, it can be concluded that product quality is one of the important factors that can determine consumer satisfaction with a product. If the quality of the product is in accordance with consumer expectations with the real condition of the product, it will bring up a positive assessment from consumers. A good level of perception will make consumers more satisfied (Razak, 2019 ; Suhendar and Ruswati, 2019; Rahman, 2018).

Digital marketing and product quality are proven to have a positive and significant effect on consumer loyalty. This finding is supported by previous research (Bediree and Jenaibi, 2020; Lucyantoro and Moch, 2017) . For consumers, the ease of obtaining information online and the ease of obtaining products with the help of digital marketing will affect the emergence of consumer loyalty in buying embroidery and embroidery. Meanwhile, product quality is proven to be significant to consumer loyalty. This requires that the embroidered and bodywork products that are sold able to create loyalty are for consumers because the better the quality of the product, the more loyalty customer will increase. Maintaining product quality really needs to be done so that the products sold are able to exceed consumer expectations. Consumer satisfaction is also proven to have a positive and significant effect on consumer loyalty. These results are supported bv previous research from (Moon and Chandra, 2021; Adam et al. 2020). If the product is able to meet consumer expectations, it will make consumers interested in repurchasing the product. Satisfied consumers are able to build a positive image for the product they use so as to create a sense of loyalty the product and they will to voluntarily use the product and continue to recommend it to other parties. The emergence of long-term and sustainable customer loyalty if be customer satisfaction can maintained.

CONCLUSION

This study looks at the mediating effect of consumer satisfaction on the effect of digital marketing and product quality on consumer loyalty.

LLDIKTI Region X



This work is licensed under a Creative Commons Attribution 4.0 International License



The findings show that digital marketing and product quality have a positive and significant effect on satisfaction consumer Digital . marketing, product quality and customer satisfaction have a positive and significant effect on consumer Consumer loyalty. satisfaction describes a positive and significant mediating effect on the influence of digital marketing and product quality on consumer loyalty. In fact, all of the exogenous variables were identified as strong predictors of consumer loyalty in embroidery and embroidery Thus. consumers. marketing management for UMKM actors must pay attention to the use of digital marketing, product quality and consumer satisfaction to increase loyalty.

There are limitations to this study: First, this study does not cover broadly the factors that influence consumer loyalty, such as Entrepreneurial Marketing, brand image and perceived value. The effect of these factors is important on consumer loyalty and was not investigated in this study. Thus, future researchers can consider these factors. Second, the findings of this study cannot be generalized, because the current study was conducted on UMKM actors in Bukittinggi, only embroidery focusing on and embroidery products. Thus, more studies need to be conducted in different contexts to generalize the findings.

BIBLIOGRAPHY

- Abuhashesh, MY, Alshurideh, MT and Sumadi, M., 2021. The effect of culture on customers' attitudes toward Facebook advertising: the moderating role of gender. *Review of International Business and Strategy*, 31(3), pp.416–437.
- Adam, M., Ibrahim, M., Ikramuddin and Syahputra, H., 2020. The of digital marketing role supply platforms on chain management for customer satisfaction and loyalty in small and medium enterprises (SMEs) in Indonesia. International Journal of Supply Chain Management, 9(3), pp.1210-1220.
- Al-azzam, AF and Al-mizeed, K., 2021. The effect of digital marketing on purchasing decisions : a case study in Jordan. *The Journal of Asian Finance* ... , [online] 8(5), pp.455–463. https://doi.org/10.13106/jafeb.2 021.vol8.no5.0455.
- Alhashmi, SF, Alshurideh, M., Kurdi, BA and Salloum, SA, 2021. A systematic review of the factors affecting the implementation of artificial intelligence in the health care sector. In: In The International Conference on Artificial Intelligence and Computer Vision . pp. 37–49.
- Alshamsi, M., Salloum, SA, Alshurideh, M. and Abdallah, S., 2021. Artificial intelligence and blockchain for transparency

LLDIKTI Region X





JURNAL IPTEKS TERAPAN

Research of Applied Science and Education V16.i4 (739-753)

E-ISSN: 2460-5611

in governance. In: In Artificial intelligence for sustainable development: Theory, practice and future applications . pp. 219–230.

- Alwan, M. and Alshurideh, MT, 2022. The effect of digital marketing on purchase intention: Moderating effect of brand equity. *International Journal of Data and Network Science*, 6(3), pp.837–848. https://doi.org/10.5267/j.ijdns.2 022.2.012.
- Arif, M. and Syahputri, A., 2021. The influence of brand image and product quality on customer loyalty with consumer satisfaction as an intervening variable in the home industry. Journal of International Conference Proceedings (JICP) pp.398-412. 4(2),https://doi.org/10.46930/global. v10i1.1133.
- Ayuni, Q., Cangara, H. and Arianto, A., 2019. Culinary, the influence of digital media use at sales level of entrepreneur, package product among women. *Journal of Communication and Public Opinion Research*, 23(2). https://doi.org/. https://doi.org/10.33299/jpkop.2 3.2.2382.
- Bediree, RFK Al and Jenaibi, TH Al, 2020. The impact of digital marketing in achieving customer loyalty (an analytical study of the views of a sample of zain telecom customers in Babylon governorate). *PalArch's Journal of*

Archeology of Egypt / Egyptology, 17(5), pp.271–285.

- Beneke, J. and Zimmerman, N., 2014. Beyond private label panache: The effect of store image and perceived price on brand prestige. *Journal of Consumer Marketing*, 31(4), pp.301–311. https://doi.org/10.1108/JCM-12-2013-0801.
- Bulan, TPL and Chandra, R., 2021. The effect of ewom, digital marketing, customer satisfaction on customer loyalty (shopee customer survey in Pangkalan Brandan). *Journal of Motivation Management*, 17(1), pp.36–45. https://doi.org/10.29406/jmm.v1 7i1.3064.
- Cakici, AC, Akgunduz, Y. and Yildirim, O., 2019. The impact of perceived price justice and satisfaction on loyalty: the mediating effect of revisit intention. *Tourism Review*, 74(3), pp.443–462. https://doi.org/10.1108/TR-02-2018-0025.
- Chien, LH and Chi, SY, 2019. Corporate image as a mediator between service quality and customer satisfaction: difference across categorized exhibitors. *Heliyon* , 5(3). https://doi.org/10.1016/j.heliyon .2019.e01307.
- Djumarno, Anjani, S. and Djamaluddin, S., 2018. Effect of product quality and price on customer loyalty through satisfaction. customer International Journal of Business and Management

LLDIKTI Region X





Research of Applied Science and Education V16.i4 (739-753)

E-ISSN: 2460-5611

Invention (IJBMI), [online] 7(8), pp.13–20. Available at: <www.ijbmi.org>.

- Dwivedi, Y.., Rana, N.., Slade, E.., Singh, N. and Kizgin, H., 2020. Editorial introduction: advances in theory and practice of digital marketing. *Journal of Retailing and Consumer Services*, 53(1), pp.101–909.
- Fahrika, A., Rachma, N. and Slamet, AR, 2019. Online marketing and e-service quality on loyalty satisfaction with as an intervening variable at online shop joyism Malang. Scientific Journal Management of Research, [online] 8(4), pp.52-Available 63. at: <http://research.unisma.ac.id/in dex.php/jrm/article/view/2225>.
- Ghozali, I., 2012. Application of Multivariate Analysis with the IBM SPSS Program. Semarang: Diponegoro University Publishing Agency.
- Grace, E., Girsang, RM, Simatupang, S., Candra, V. and Sidabutar, N., 2021. Product quality and customer satisfaction and their effect on consumer loyalty. *International Journal of Social Science*, 1(2), pp.69–78. https://doi.org/10.53625/ijss.v1i 2.138.
- Hair, J.., Sarstedt, M., Hopkins, L. and Kuppelwieser, V.., 2014.
 Partial Least Squares Structural Equation Modeling (PLS-SEM).
 London: SAGE Publications India Pvt. Ltd.
- Hair, JF, Black, WC, Babin, BJ, Anderson, RE and Tatham, RL,

2006. *Multivariate Data Analysis*. New Jersey: Prentice-Hall.

- Hilaliyah, SA, Djawahir, AH and Susilowati, C., 2017. The effect of service quality and product quality which is moderated by atmosphere on customer satisfaction (study on student customers of the Ria Djenaka Malang). Journal of Cafe Business and Management, [online] 4(2). pp.172–187. Available at: <http://jurnal.unmer.ac.id/index. php/jbm/article/view/1699>.
- Hilton, Sianturi, M., Faris, S. and Rosita. 2022. Influence of digital marketing and advertising on customer satisfaction with price as a moderating variable. International Journal of Applied Finance and Business Studies, 10(1), pp.47–53.
- Ilyas, GB, Munir, AR, Tamsah, H., Mustafa, H. and Yusriadi, Y., 2021. The influence of digital marketing and customer perceived value through customer satisfaction on customer loyalty. *Journal of Legal, Ethical and Regulatory Issues*, 24(8), pp.1–14.
- Järvinen, J. and Karjaluoto, H., 2015. The use of web analytics for digital marketing performance measurement. *Industrial Marketing Management*, 50(1), pp.117–127.
- Kotler, P. and Armstrong, G., 2012. Marketing Principles . Jakarta: Erlangga.

LLDIKTI Region X





JURNAL IPTEKS TERAPAN

Research of Applied Science and Education V16.i4 (739-753)

E-ISSN: 2460-5611

- Kotler, P., Kartajaya, H. and Setiawan, I., 2017. *Marketing* 4.0 Moving from Traditional to Digital . Canada: Wiley.
- Kotler, P. and Keller, K., 2018. *Marketing Management (II)*. Jakarta: PT. Index.
- Kotler, P. and Keller, KL, 2016. *Marketing Management*. 15th ed. New Jersey: Pearson Prentice Hall, Inc.
- Kurnia, K. and Rifani, R., 2020. The personal selling & digital marketing on purchase decision of insurance policy. *Economics and Digital Business Review*, 1(2), pp.109–117. https://doi.org/10.37531/ecotal.v 1i2.16.
- Lien, CH, Cao, Y. and Zhou, X., 2017. Service quality, satisfaction, stickiness, and usage intentions: An exploratory evaluation in the context of WeChat services. *Computers in Human Behavior*, 68, pp. 403– 410.

https://doi.org/10.1016/j.chb.20 16.11.061.

- Lovelock, C., Wirtz, J. and Mussry, J., 2016. Service Marketing: An Indonesian Perspective . Jakarta: Erlangga.
- Luyantoro, BI and Moch, RR, 2017. Application of digital marketing strategy, queuing theory to customer satisfaction levels (case study at mybca ciputra world Surabaya). *Economics 45* , 5(1), pp.38–54.
- Lye, K. and Santoso, R., 2021. Digital marketing of Serpong urban town apartments to increase

brand awareness and customer satisfaction. *Journal of Applied Management and Business* (*JAMB*), 2(2), pp.84–89. https://doi.org/10.37802/jamb.v 2i2.204.

- Mahsyar, S. and Surapati, U., 2020. Effect of service quality and product quality on customer satisfaction and loyalty. *International Journal of Economics, Business and Accounting Research (IJEBAR)* , 4(1), pp.204–211.
- Meileni, H., Oktapriandi, S. and Apriyanti, D., 2021. The application of digital marketing for SMEs in facing the covid-19 pandemic. *Proceedings of the 4th Forum in Research, Science, and Technology (FIRST-T1-T2-2020)*, 7, pp.557–562. https://doi.org/10.2991/ahe.k.21 0205.093.
- Mooradian, T., Matzler, K. and Ring, L., 2014. *Strategic Marketing*. USA: Palgrave Macmillan.
- Naini, NF, Santoso, S., Andriani, TS, Claudia, U. and Nurfadillah, 2022. The Effect of Product Quality on Customer Satisfaction ImplicationThe effect of product quality, service quality, customer satisfaction on customer loyaltyations on Customer Loyalty in the Era Covid-19. Journal of Consumer *Sciences* , 7(1), pp.34–50. https://doi.org/1https://doi.org/1 0.29244/jcs.7.1.34-50.
- Novita, NA, Oktianingrum, S. and Sanjaya, VF, 2022. The effect of digital marketing (online

LLDIKTI Region X



This work is licensed under a Creative Commons Attribution 4.0 International License



Research of Applied Science and Education V16.i4 (739-753)

E-ISSN: 2460-5611

marketing) on increasing UMKMs income from an Islamic economic perspective in the city of Bandar Lampung. *E-Journal Al-Dzahab*, 3(1), pp.1–9.

- Pakpahan, AK, 2020. Covid-19 and its implications for micro, small and medium enterprises. *Scientific Journal of International Relations*, 0(0), pp.59–64. https://doi.org/10.26593/jihi.v0i 0.3870.59-64.
- Pujiastuti, Y., 2021. Digital marketing and entrepreneurial marketing in optimizing millennial consumer loyalty through consumer satisfaction. International Journal of Economics, Business and Accounting Research (IJEBAR) [online] 5(4). . pp.465–470. Available at: <https://jurnal.stieaas.ac.id/index.php/IJEBAR>.
- Rachman, AS, 2018. The effect of product quality, service quality, customer value on customer satisfaction and word of mouth. *Journal of Research in Management*, 1(3), pp.1–9. https://doi.org/10.32424/jorim.v 1i3.36.
- Rahmawati, R. and Sentana, IPE, 2021. The effect of product quality on customer satisfaction implications for customer loyalty in the era of covid-19. *International Journal of Managerial Studies and Research (IJMSR)*, 9(2), pp.22– 32.

https://doi.org/10.52728/ijtc.v2i

1.204.

- Rao, N. and Ratnamadhuri, 2018. Digital marketing communication and consumer buying decision process: an empirical study in the Indian passenger bike market. International Journal of Management, Technology and Engineering , 8(11), pp.3092-3107. https://doi.org/http://ijamtes.org/ gallery/351.pdf.
- Rapitasari, D., 2016. Applicationbased digital marketing as a strategy to increase customer satisfaction. *Horizon*, 10(2), pp. 107–122.
- Razak, I., 2019. Effect of product quality on customer satisfaction. Journal of Business Management Krisnadwipayana, 7(2), pp.1–14.
- Rua, S., Saldanha, EDS and Amaral, 2020. Examining the AM. relationships among product quality, customer satisfaction and loyalty in the bamboo Dili. institute. Timor-Leste. Timor Leste Journal of Business and Management, 2(1), pp.33-44.

https://doi.org/10.51703/bm.v2i 2.28.

- Sambo, E., Sunday, UI, Mary, AM and John, F., 2022. Impact of product quality on customer satisfaction and loyalty. In: *Proceedings of the 15th Annual International Conference*. pp. 1389–1402.
- Sudaryo, Y., Sofiati, NA, Yosep, MA and Nurdiansyah, B., 2020.

LLDIKTI Region X





Research of Applied Science and Education V16.i4 (739-753)

E-ISSN: 2460-5611

Digital Marketig and Fin Tech in Indonesia . Yogyakarta: Andi.

- Suhendar and Ruswati, 2019. Effect of product quality, perception of satisfaction price and to customer loyalty (study on agrocompanies industrial in International Indonesia). of Economics, Journal Commerce and Management, pp.23–33.
- Suhud, U., Allan, M., Wibowo, SF, Sabrina, E. and Willson, G., 2020. Measuring customer satisfaction of a café and coffee shop colony at a traditional market. *Journal of Foodservice Business Research*, 23(1), pp.78–94. https://doi.org/23(1), 78-94. doi: https://doi.org/10.1080/1537802 0.2019.1686897.
- Sukarnoto, T., Nurjati, N. and Rani, V., 2021. The era of digitizing online marketing media for the development of micro-small businesses. *Etos: Journal of Community Service*, 3(1). https://doi.org/https://doi.org/10. 47453/etos.v3i1.352.
- Susanti, R., Ananda, LR and Silvia, ED, 2022. Digital marketing and entrepreneurial marketing in optimizing customer loyalty. *Journal of Applied Science and Technology*, 16(3), pp.406–415. https://doi.org/https://doi.org/10. 22216/jit.v16i3.1049 406-415.
- Taufik, A., Santoso, S., Fahmi, MI, Restuanto, F. and Yamin, S., 2022. The role of service and product quality on customer

loyalty. *Journal of Consumer Sciences*, 7(1), pp.68–82. https://doi.org/10.29244/jcs.7.1. 68-82.

- Timo, F., Mugiono and Djawahir, AH, 2019. The effect of product quality and service quality on customer loyalty mediated by customer satisfaction (evidence on kharisma store In Belu District, East Nusa Tenggara province). South East Asia Journal of Contemporary Business, Economics and Law., 19(5), pp.13–26.
- Tobing, A., Simorangkir, E., Situmorang, M. and Purba, PY, 2021. The influence of service quality, pricing, and digital marketing on indihome fiber customer loyalty. *International Journal of Social Science and Business*, 5(2), pp.167–173. https://doi.org/10.23887/ijssb.v5 i2.35523.
- Vincencia, M. and Christiani, N., 2021. The effect of product quality, price, and promotion toward students' purchasing decisions for Telkomsel products. Review of Management and *Entrepreneurship* 5(2), , pp.137–150. https://doi.org/10.37715/rme.v5i 2.1803.
- Wicaksana, I., 2021. The effect of digital marketing and product quality on loyalty through young customer satisfaction. *Journal of Entrepreneurship Management*, [online] 18(1), pp.1–10. Available at:

LLDIKTI Region X



This work is licensed under a Creative Commons Attribution 4.0 International License



Research of Applied Science and Education V16.i4 (739-753)

E-ISSN: 2460-5611

753

<http://ejurnal.stieipwija.ac.id/i ndex.php/jmkDOI:http://dx.doi. org/10.33370/jmk.v17i2.507>.

Yasmin, A., Tasneem, S. and Fatema, K., 2015. Effectiveness of digital marketing in the challenging age: an empirical study. *The International Journal* of Management Science and Business Administration, 1(5), pp.69–80. https://doi.org/https://doi.org/10.

<u>18775/ijmsba.1849-5664-</u> <u>5419.2014.15.1006</u>.

Zietsman, ML, Mostert, P. and Svensson, G., 2019. Perceived price and service quality as mediators between price fairness and perceived value in business banking relationships: A micro-enterprise perspective. *International Journal of Bank Marketing*, 37(1), pp.2–19. https://doi.org/10.1108/IJBM-07-2017-014.

LLDIKTI Region X

