



FACTORS AFFECTING AUDIT DELAY IN MANUFACTURING COMPANIES IN THE CONSUMPTION GOODS INDUSTRY SECTOR

Enda Noviyanti Simorangkir*¹, Frans Charles Pardede², Clara Nurcahaya Sitinjak³, Geby Putri Abel Hutabarat⁴, Zahwa Ardila⁵, Putri Wahyuni⁶ Universitas Prima Indonesia ⁶STIE EKA PRASETYA

* Corresponding Email: endanoviyantisimorangkir@unprimdn.ac.id

Vol. 17 No. 3 2023

Submit:

13/03/2023

accept:

15/07/2023

Publish: 17/07/2023

Abstract

The purpose of this study was to determine the factors that influence audit delay in manufacturing companies in the consumer goods industry sector which are listed on the Indonesia Stock Exchange. The population in this study were 73 companies. The sampling method used purposive sampling method and obtained a sample of 37 companies with observational data of 111 companies. The Independent Variables used are: Company Size, Profitability, Audit Opinion, and Leverage, while the Dependent variable used is Audit Delay. The research data was obtained from the annual financial reports of manufacturing companies in the consumer goods industry sector which are listed on the Indonesia Stock Exchange for the 2019-2021 period. The analytical method used is a quantitative method by testing the classical assumptions. The results of the study show that company size and leverage have a significant effect on audit delay. While profitability and audit opinion have no significant effect on audit delay. Simultaneously Company Size, Profitability, Audit Opinion, and Leverage have a significant effect on Audit delay in manufacturing companies in the consumer goods industry sector listed on the Indonesia Stock Exchange in 2019-2021.

Keywords: Company Size, Profitability, Audit Opinion, Leverage, Audit Delay

© 2022 Higher Education Service Institute Region X. This is an open access article under the CC Attribution 4.0 license (https://creativecommons.org/licenses/by/4.0/). PAGE: 500-505

http://publikasi.lldikti10.id/index.php/jit

DOI: https://doi.org/10.22216/jit.v17.i3



ISSN : 1979-9292

E-ISSN: 2460-5611

INTRODUCTION

Financial statements are one of the important instruments for the company. According to Sofvan Syafri Harahap, a financial report is a report which contains information that describes the financial condition and business results of a company within a certain period of time (Perdana Kesuma, 2018). The information contained in the financial statements is very important for decision making. This information is not only used by internal parties in making decisions, but many external parties also need financial reports as a basis for decision making. External parties can obtain financial reports by accessing the Indonesian Stock Exchange. The more developed the progress of the economy, the more companies listed on the Indonesian stock exchange. Companies on the Indonesian registered exchange are required to submit financial reports in accordance with applicable standards and have also been audited by auditors registered with the OJK (Financial Services Authority). Therefore, accuracy and accuracy in submitting financial reports is very important for a company so that audit delay does not occur. In accordance with what has been stipulated in the regulation of the financial services authority (OJK) No. 29/PJOK.04/2016 article 7 paragraph 1 regarding the deadline for submitting annual financial reports, companies must submit annual reports to OJK no later than the end of the fourth month after the end of the financial year (www.ojk.go.id).

Year	Matter	Amoun	t Information
2019	Have not submitted Financial Statements	42	There is 42 company recorded Not yet convey report finance Which end per 31 December 2019 (Already imposed Warning Written II And a fine of IDR 50,000,000.00)
2020	Not yet convey Report Finance	52	There is 52 company recorded Not yet convey report finance Which end per 31 December 2020 (Already imposed Warning Written II And a fine of IDR 50,000,000.00)
2021	Not yet convey Report Finance	91	There is 91 company recorded Not yet convey report finance Which end per 31 December 2021 (Already a warning is imposed Written i)

Table 1. Number of Companies That Have Not Submitted Audited Financial Statements for 2019 – 2021

Based on the table above, in 2019 and 2020 the Indonesia Stock Exchange gave written warning II and a penalty of IDR 50,000,000.00 to companies that were late in submitting financial reports as of December 31, while in 2021 the Indonesia Stock Exchange gave written warning I to companies that experienced delays in submitting financial reports December 31, 2021. As can be seen from the above phenomenon, there is still a lack of awareness of companies listed on the Indonesian stock exchange in submitting financial reports, causing audit delays. Therefore, research is needed on several factors that influence audit delay, namely company size, profitability, audit opinion and leverage. Several previous researchers have conducted research on the factors that influence audit delay and obtained different results. According to research Cahyono, (Listyaningsih & 2018)



ISSN: 1979-9292

E-ISSN: 2460-5611

size has a positive and company significant effect on audit delay. Meanwhile. according to research (Sutarno, 2021) company size has a negative and insignificant effect on audit delay. According to research (Sutarno, 2021) profitability has a negative and significant effect audit on delay. Meanwhile, according to (Tisna, Eliza (2018) profitability has no effect on audit delay. According to research (Devina, 2019) audit opinion has a significant influence on audit delay. Meanwhile, according to research (Novi Rosalia, Fatmasari Sukesti, R.Ery Wibowo, 2018) opinion audit has no significant effect on audit delay. According to research (Dan et al., 2021) leverage does not have a significant effect on audit delay in contrast to research according to (Stiawan and Ningsih, 2020) leverage has a partial effect on audit delay. With the difference in the results research on the factors that influence audit delay, so the researcher is interested in examining the factors that affect audit delay.

RESEARCH METHODS

The research used to conduct this study is quantitative. The type of data used was secondary data obtained from the official BEI website (www.idx.co.id) obtained in June 2022. This study presents an overview of selected company data for the period 2019-2021 using technical analysis. For the sampling method 37 companies were secured using purposive sampling with an observation period of 3 years so that the total number of observations was 111 (37 companies x 3 years).

RESULTS AND DISCUSSION

The following results describe the mean maximum minimum and standard deviation for each observed variable in the table below:

	N	Minimu m	Maximu m	Means	std. Deviation s
Size	11			23.675	
Company	1	13,62	30.88	5	5.59576
Profitabilit	11				
у	1	,001	,607	,11223	,107984
Opinion	11				
Audit	1	0	1	,93	,260
	11				
leverage	1	, 11	1.89	,4005	,21505
Audit	11				
Delay	1	29	178	90.50	26,161
Valid N	11				
(listwise)	1				

Table 2. Descriptive Statistics

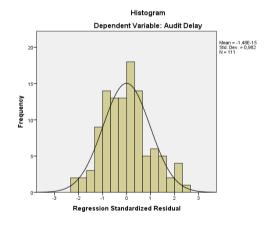


Figure 1. Normality Test Results with Histograms

502



ISSN : 1979-9292

E-ISSN: 2460-5611

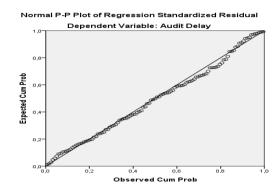


Figure 2. Results Test Normality with Normal P-Plot of Regression Standardized Residual l

Based on the histogram display the data is normally distributed as the curve is bell shaped and centered with no left or righ.

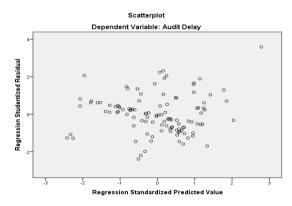


Figure 3. Test Heteroscedasticity with Scatter Plot

From this plot it can be concluded that the regression model does not have heteroskedasticity or the regression model is homogeneous because the points do not form a clear pattern and the points are spread evenly above and below the number 0 on the Y axis. The researchers also used the Spearman test to determine whether the heteroskedasticity test is correct.


	Standardizec						
	Unstand	dardized					
	Coefficients		Coefficients				
		std.					
Model	В	Errors	Betas	t	Sig.		
1 (Constant)	51,975	17.177		3,026	003		
Size Company	1,504	.465	.322	3,236	002		
Profitability	19,138	24,345	079	786	.434		
Opinion Audit	-7,537	9,513	075	 792	.430		
leverage	30,094	11,748	.247	2,562	012		

Table 3. Results Analysis Regression Linear Multiple

On the table above, multiple linear regression analysis can be obtained as follows:

Y = 51,975 + 1,504 SIZE - 19,138 PROFITABILITY - 7,537 OPINION + 30,094 LEVERAGE

The results of the tables and equations are explained as follows, 1. The multiple regression equation above, is known to have a constant of 51,975 indicating that if independent variables namely the Company Size, Profitability, Audit Opinion, and Leverage are constant or do not change (equal to zero), then Audit Delay is 51,975. 2. Company size has a regression coefficient of 1.504 with a positive relationship indicating that if company size increases by 1%, audit delay will increase by 1.504 days assuming the other independent variables are zero. 3. Profitability has a regression coefficient of -19.138 with a negative relationship indicating that if Profitability increases by 1%, Audit Delay will decrease by -19.138 days assuming the other independent variables are zero. 4. Audit Opinion has a regression coefficient of -7.537 with a



ISSN : 1979-9292

E-ISSN: 2460-5611

negative relationship indicating that if Audit Opinion increases by 1% then Audit Delay will decrease by -7.537 days assuming other independent variables are zero. 5. Leverage has a regression coefficient of 30.094 with a positive relationship indicating that if leverage increases by 1%, audit delay will increase by 30.094 days assuming the other independent variables are zero-aner.

CONCLUSION

This study analyzes the factors that affect audit delay in manufacturing companies in the consumer goods industry sector listed on the Indonesian stock exchange, with the total population of 71 companies. The determination of sample B using the purposive sampling method resulted in 37 companies being studied for the 2019-2021 period, so the total observations were 111 observations. Based on the results of the discussions and observations that have been made, it can be concluded as follows:

- 1. Company Size Variable (X1) has a significant effect on Audit Delay.
- 2. Profitability variable (X2) has no significant effect on Audit Delay.
- 3. Audit Opinion Variable (X3) has no significant effect on Audit Delay.
- 4. Leverage Variable (X4) has a significant effect on Audit Delay.
- 5. The variables of Company Size, Profitability, Audit Opinion, and Leverage have a simultaneous effect on Audit Delay.
- 6. The Adjusted R Square value or the coefficient of determination is 0.125 which indicates that 12.5% of the variation in audit quality can be explained by four independent variables, namely Firm Size,

Profitability, Audit Opinion and Leverage, while the remaining 84.2% is explained by other variables

BIBLIOGRAPHY

- Armand, W. K., Handoko, B. L., & Felicia, F. (2020). Factors affecting audit delay in manufacturing companies. Journal of Applied Finance and Accounting, 7(2), 35-44.
- Putri, A. P., Sitompul, G. A. S., & Manalu, E. R. (2022). Factors Affecting Audit Delay in Manufacturing Companies. Budapest International Research and Critics Institute-Journal (BIRCI-Journal), 5(1), 2852-2864.
- Handayani, Y. D., & Yustikasari, Y. (2017). Corporate governance and audit report lags at manufacturing companies in the industrial sector of consumption goods. Corporate Governance, 9(29).
- Putra, I., & Wirakusuma, M. G. (2022). Firm Size As a Moderating Variable on Audit Delay Factors Analysis. Integrated Journal of Business and Economics, 87-101.
- Susanto, E. V., Ulum, A. S., & Ardianingsih, A. (2021). The Influence of Company Internal and External Factors on Audit Delay (Empirical Study on Manufacturing Companies in the Consumer Goods Industry Sector the on Indonesia Stock Listed Exchange 2016-2020). **Budapest** International Research and Critics Institute-Journal (BIRCI-Journal), 4(4), 11038-11047.
- Handoko, B. L., & Marshella, M. (2020). Analysis of factors affecting audit





ISSN : 1979-9292

E-ISSN: 2460-5611

report lag in the consumer goods industrial manufacturing company. International Journal of Innovation, Creativity and Change, 12(6), 362-375.

- Rani, E. H., & Triani, N. N. A. (2021). Audit delay of listed companies on the IDX. Jurnal ASET (Akuntansi Riset), 13(1), 12-25.
- Muna, E. F., & Lisiantara, G. A. (2021). Analysis of factors affecting audit delay in manufacturing and financial companies listed on IDX. Indonesia Accounting Journal, 3(1), 27-35.
- Putra, I., & Wirakusuma, M. G. (2022). Firm Size As a Moderating Variable on Audit Delay Factors Analysis. Integrated Journal of Business and Economics, 87-101.
- Anggraeni, R. D., Wibowo, S., & Herijawati, E. (2020). Factors Affecting Audit Delay with Reputation of Public Accounting Firms as Moderation Variables in Food and Beverage Sub Sector Companies in Indonesia stock exchange.
- Ukoma, A. P. (2020). The effect of audit quality on audit report lag of industrial goods companies in Nigeria. Journal of African Studies and Sustainable Development, 3(5).

LLDIKTI Wilayah X

505