

## DETERMINANTS OF INVESTMENT OPPORTUNITIES IN PHARMACEUTICAL COMPANIES REGISTERED ON THE IDX DURING THE COVID-19 PANDEMIC

H. Adam Afiezan<sup>1</sup>, Meidarti Gea<sup>2</sup>, Roma Gunarty Pakpahan<sup>3</sup>, Keulana Erwin<sup>4</sup>

> <sup>123</sup>Universitas Prima Indonesia, Medan <sup>4</sup>Universitas Sumatra Utara \*Corresponding Email: Adamafienzan@unprimdn.ac,id

Vol. 17 No. 3 2023

#### **Submit:**

09/05 /2023

accept: 27/07/2023

**Publish:** 30/07/2023


#### Abstract

The reason of this exposition is to form a judgment, whether it is concurrent or fractional. Deals Development, Gaining Development, Resource Development, and Return On Speculation (ROI) to Speculation Opportunity Set (IOS) in Pharmaceutical sub-sector companies recorded on the Indonesia Stock Exchange (IDX) in 2019Q1-2021. With the assistance of a method called 'linear induction analysis' which takes under consideration 'normality', 'multicollinearity', 'autocorrelation' and 'heteroscedasticity'. The comes about of the F test examination appear that the Fcount esteem is 2.910282 higher than the Ftable esteem of 2.58, and a critical esteem is 0.0320370.05 which suggests that the ROI is essentially higher than the Ftable esteem with regard to Venture Opportunity Set (IOS). Given that the R Square is around 0.1373, this shows a 13.73% speculation opportunity set, concurring to the coefficient of assurance.

Keywords: Sales Growth, Earning Growth, Asset Growth, Return On Investment in Investment Opportunity Set (IOS).

http://publikasi.lldikti10.id/index.php/jit

DOIs: https://doi.org/10.22216/jit.v17i3.2432 PAGE: 535-543



ISSN: 1979-9292


E-ISSN: 2460-5611

#### INTRODUCTION

The entire world is confronting a genuine emergency in 2020. This was caused by the spread of the viral flare-up known as Covid-19. Through a articulation by the WHO (World Organization or World Wellbeing Organization) that the status of the crown infection episode was at the widespread level. This epidemic spread exceptionally altogether rapidly and proceeds to extend all through the world, counting Indonesia. The quick spread has had an affect on numerous perspectives, one of which is the industry in Indonesia. The COVID-19 widespread has come about in noteworthy changes in different mechanical segments, counting the pharmaceutical industry. Be that as it may the pharmaceutical industry is appearing appealing potential for venture openings in the midst of this challenging circumstance. Amid the widespread, the request for pharmaceutical items such as drugs, immunizations therapeutic and expanded definitely. Pharmaceutical companies play an vital part in creating and giving the restorative arrangements required to overcome wellbeing emergencies amid a widespread. This tall request makes alluring speculation openings for pharmaceutical companies to extend generation and create developments that are important to advertise needs. Venture Opportunity Set (IOS) is an elective that can be chosen by speculators companies and to see venture opportunities/opportunities to contribute within the frame of a collection of existing assets (assets in put) within the future to reinforce advertise capitalization. Speculation Opportunity Set (IOS) can be affected by a few factors, one of which is the development proportion. The development proportion plays a part in calculating the rate of victory that will be realized. The higher the development proportion, the more prominent the company's execution. The execution of the company will give an diagram to speculators in surveying and considering speculation choices.

The company's advance is the specified perspective both from the inside and outside scope of the company. Development incorporates a positive affect on the company's perspectives coming about in expanded venture openings within the company's commerce. For investors. company development is an opportunity that gives benefits since the speculation made guarantees tall returns within the future. The showcase responds to company development and development is reflected in venture openings, to be specific venture opportunity sets (Kusumawati & Safiq, 2019). This consider employments the proportion of deals development, benefit development, and resource development. Development proportions can be utilized to help in deciding the determination of venture opportunity sets. The more noteworthy the level of deals and company benefits, the more noteworthy the inclination for outside utilize compared to lower levels of deals. In expansion utilizing development to proportions, analysts too utilize productivity proportions with a intermediary for Return on Speculation (ROI) which is anticipated to influence IOS. In the midst of the spread of COVID-19, the pharmaceutical industry is confronting gigantic challenges as a result of the affect emerging from this circumstance. Pharmaceutical companies experience





ISSN : 1979-9292

E-ISSN: 2460-5611

changes in deals, resources and profits. These are a few variables that overwhelm the impact of speculation opportunity set (IOS) variances. Companies that look for to realize an ideal IOS esteem got to consider its relationship with the components that influence the IOS.

Issue r Code	Ye ar	Sale	Asset	Net profit	HP S
	20	744,634,530,	901,060,986,	78,256,79	2,8
	19	000	000	7,000	50
BRA	20	655,847,125,	929,901,046,	71,902,26	3,2
ND	20	000	000	3,000	80
	20	1,064,394,81	1,026,266,86	131,660,8	3,6
	21	5,000	6,000	34,000	90
	20	9,400,535,47	18,352,877,1	15,890,43	1,2
	19	6,000	32,000	9,000	50
KAE	20	10,006,173,0	17,562,816,6	20,425,75	4,2
F	20	23,000	74,000	6,000	50
	20	12,857,626,5	17,760,195,0	289,888,7	2,4
	21	93,000	40,000	89,000	30
	20	1,359,175,24	1,383,935,19	7,961,966,	2,8
	19	9,655	4,386	026	50
INA	20	1,715,587,65	1,713,334,65	30,020,70	3,2
F	20	4,399	8,849	9	80
	20 21	2,901,986,53 2,879	2,011,879,39 6,142	37,571,24 1,226	3,6 90
	-1	2,017		1,220	70

Table 1. Research Phenomena

From the table recorded over, it can be seen that PT MERK Tbk's deals in 2019-2020 diminished by 88,787,405,000, but this was not counterbalanced by an increment in closing share cost of 430. From the table recorded over it can be seen that the resources of PT Kimia Farma Tbk in 2020-2021 have expanded by 197,378,366,000, be that as it may this circumstance was not balanced by a diminish within the closing share cost of 550. From the table recorded over it can be seen that PT Indo Farma Tbk's benefits within the 2019-2020 quarter diminished by 7,931,945,317, but this was not balanced by an increment within the

closing share cost of 430. With reference to the past depiction, this think about was inspected to reply the address: do deals development, profit development, resource development, and return on speculation (ROI) have an impact on the Venture Opportunity Set earlier to and amid the Covid-19 widespread.

## **RESEARCH METHODOLOGY Types and Sources of Data**

The information connected in this ponder are auxiliary, meaning that the information has existed some time recently and was collected by other parties. The auxiliary information utilized in this investigate comes from the Indonesian Securities Trade site which gives stock cost data issued by different Indonesian companies.

#### Population and sample

The scope of the question that will be the subject of inquire about will be the populace. Within the setting of this think about, pharmaceutical companies recorded on the Indonesia Stock Trade (IDX) are the populace utilized as inquire about subjects. In this ponder a agent test of the population was chosen employing a purposive testing procedure. The criteria used in examining utilizing the purposive examining strategy within the 2019Q1-2021Q4 period incorporate:

	Criteria	Elimination	Amount
1.	Companies that are the		10
	research samples for the	(1)(2)	978449
	2019-2021 period		
2.	Companies that are not in a	(35)	
	state of delisting		
3.	Companies that have profit		
	2019Q1-2021Q4		

LLDIKTI Wilayah X

537



ISSN: 1979-9292

E-ISSN: 2460-5611

Nu	mber of Data Samples	49	
	and asset growth		
	sales Growth, profit growth		
	Analysis which reveals		
5.	Company Data in Unit of		
	2019-2021 (12)		
4.	Unit of Analysis Q1-Q4 in		

Table 1. Sample Criteria

In this ponder, two untrustworthy factors and one dependable variable were utilized. The factors specified over are utilized to decide the relative esteem of the free and subordinate factors. The free factors are Deals Development, Winning Development, Resource Development, Return On Venture (ROI), and the subordinate variable is Venture Opportunity Set. Agreeing to Ruchjana & Hasbullah (2020), there are common procedures in board information investigation, specifically Irregular Impact Demonstrate (REM), Settled Impact Show (FEM), and Common Impact Show (CEM) are three sorts of impact models. To choose the foremost suitable demonstrate, the sChow, sHausman, and Lagrange Multiplier (LM) strategies can be utilized. Chow test was utilized compare the board to noteworthiness of the CEM and FEM models. The Hausman test was utilized totally to compare the gauges given by FEM and REM. In differentiate, the LM test is utilized to distinguish person impacts that are not captured by the REM demonstrate.

#### **RESULT**

	SG	EG	AG	ROI	iOS
Means	14.170	79.402	12.978	8.0091	4.2613
	15	92	82	89	69
Median	8.5806	10.851	8.0899	6.4584	3.2166
	25	83	52	03	03
Maximum	128.56	1319.2	177.56	30.988	14.437
	36	32	67	14	31

0.2353 06 210.55 82 4.6186 44 26.275 92 128032 1 0.0000	1.1238 42 25.042 90 6.0153 70 39.765 21 305518 9	0.0862 14 6.3559 73 1.5087 34 5.6772 30 33.223 38 0.0000	0.7115 53 3.5435 13 1.3077 61 3.6549 19 14.842 66 0.0005
210.55 82 4.6186 44 26.275 92 128032	25.042 90 6.0153 70 39.765 21 305518 9	6.3559 73 1.5087 34 5.6772 30 33.223 38	3.5435 13 1.3077 61 3.6549 19
82 4.6186 44 26.275 92 128032	90 6.0153 70 39.765 21 305518 9	73 1.5087 34 5.6772 30 33.223 38	13 1.3077 61 3.6549 19 14.842 66
4.6186 44 26.275 92 128032	6.0153 70 39.765 21 305518 9 0.0000	1.5087 34 5.6772 30 33.223 38	1.3077 61 3.6549 19 14.842 66
44 26.275 92 128032	70 39.765 21 305518 9 0.0000	34 5.6772 30 33.223 38	61 3.6549 19 14.842 66
26.275 92 128032	39.765 21 305518 9 0.0000	5.6772 30 33.223 38	3.6549 19 14.842 66
92 128032 1	305518 9 0.0000	33.223 38	19 14.842 66
128032	305518 9 0.0000	33.223 38	14.842 66
1	9 0.0000	38	66
1	9 0.0000	38	66
_	0.0000		
0.0000		0.0000	0.0005
00	00	00	98
389074	635.96	392.45	208.80
3	21	02	71
212806	30103.	1939,1	602.71
8.	05	23	13
		49	49
	8.	8. 05	


Table 2. Descriptive Statistics

Variable Deals Development with a least esteem of 0.976944, a greatest esteem of 128.5636 and an normal esteem of 14.17015 with a standard deviation esteem of 20.44045. Gaining Development Variable, the least esteem is 0.235306, the most extreme esteem is 1319.232 and the normal esteem is 79.40292 with a standard deviation esteem of 210.5582. Resource Development Variable, the least esteem is 1.123842, the most extreme esteem is 177.5667 and the normal esteem is 12.97882 with a standard deviation esteem of 25.04290. Variable Return On Speculation (ROI), least esteem 0.086214, greatest esteem 30.98814 and normal esteem 8.009189 with standard esteem.

The Chow test was utilized to analyze and compare the Common Impact Demonstrate (CEM) and Settled Impact Demonstrate (FEM). On the off chance that (P>0.05), the CEM demonstrate will be decided. On the

LLDIKTI Wilayah X

538



ISSN : 1979-9292

E-ISSN: 2460-5611

that (P0.05), chance the FEM demonstrate will be calculated. Based on the comes about of Chow's explore in Table 3.2, the likelihood of cross area sF is around 0.0000, lower than the centrality level (0.05). Since of this, the demonstrate utilized in this inquire about is the Settled Impacts Demonstrate (FEM). The Housman test employments the Settled Impact Demonstrate (FEM) and the Irregular Impact iModel (REM) to choose the finest show. In the event that is more prominent than 0.05 the result is REM, and in the event that is less than 0.05 the result is FEM. The point of this investigate is to discover out whether there's a noteworthy contrast between the two demonstrate estimation parameters.

Correlated Random Effects - Hausman Test Equation: Untitled

Test period random effects

Test Summary	Chi-Sq. Statistics Chi-Sq. df	Prob.
Random cross-sections	0.000000 4	1.0000

Table 4. Housman's Experiment

The results of Housman's experiment, with a random cross-section probability of 1.0000 greater than 0.05. The Random Effects Model (REM) was then selected as the model for this test. Lagrange Multiplier test is used to ensure that the best imodel is chosen between the Comment Effect Model (CEM) and the Random Effect Model (REM). The selected model is CEM if P > 0.05, and the selected model is REM if P < 0.05.

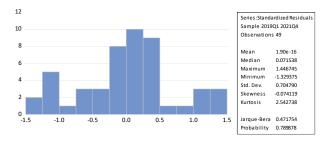


Figure 4. Jarque-Bera probability

The graph above shows the Jarque-Bera probability weight of 0, exceeding the commonly used significance level, which is 0.05. On the graph, the normality test results show that the data meets the normality criteria. The results of the multicollinearity test above show that all independent variable values in the multicollinearity test above are below 0.90, so it is concluded that in the research data there is no multicollinearity.

#### **Autocorrelation Test**

Variables	coefficient	std. Error	t-Statistics	Prob.
C	0.873688		2.651435	0.0111
LOG_SG	0.092254		0.723741	0.4731
LOG_EG	-0.116715		-1.948162	0.0578
LOG_AG	-0.022550		-0.242800	0.8093
LOG_ROI	0.264280		4.095888	0.0002

Table 5. T-Test

The findings of the autocorrelation analysis on the Durbin-Waston test (DW-Test) obtained a DW value of 1.746946 and a dU value in the DW table of 1.7210, then 1.7210 < 1.746946 < 4 - 1.746946, namely 1.7210 < 1.746946 < 2.253. This means that the research achieved did not occur autocorrelation. Sales Growth tcount (0.723741) < ttable (1.679) with a significance value (0.4731) > (0.05). It

LLDIKTI Wilayah X

539



ISSN: 1979-9292

E-ISSN: 2460-5611

means that individually (partially) there is no significant impact or influence between sales growth and IOS. Earning Growth stcount (-1.948162) < sttable (1.679) with a significant value (0.0578) > (0.05). It means individually/partially there is no significant impact or influence on earning growth with IOS. Asset Growth tcount (-< ttable (1.679) with 0.242800significance value of (0.8093) > (0.05). It means that individually/(partially) there is no significant impact or influence between asset growth and IOS.ROI (Retrun On Investment) tcount (4.095888) > ttable (1.679) with a significance value (0.0002)<(0.05). Means that individually/partially there is a significant influence or impact between asset growth and IOS.

0.209218
0.137329
0.736129
2.910282
0.032037

Table 6. F-Test

In table above it can be seen that the fcount value is 2.910282 and the ftable value is 2.58. This means that the weight of fcount > ftable is executed with a significant value (0.032037 <0.05). This shows Sales Growth, Earning Growth, Asset Growth, and Roi simultaneously significantly affect IOS.

#### **Discussion of Research Results**

The comes about of the T test from the halfway test, the Deals Development comes about gotten essentially did not have an impact or impact on the 'Investment Opportunity Set'. These discoveries bolster

the comes about of inquire about by sKusumawati and sSafiq (2019) who say that deals development does not have a critical impact on IOS. From the comes about over, changes within the value of deals development don't always have an affect on changes within the esteem of IOS. Deals development is as it were one calculate that can influence an venture opportunity. The COVID-19 widespread has made advertise vulnerability and changes in shopper behavior towards the buy and utilization of drugs towards deals and intrigued in contributing. This brought about in moo IOS/investment openings in spite of positive deals development. The comes about of the T test from the halfway test, the Gaining Development comes about don't have an impact or impact on the Speculation Opportunity Set.

The comes about of these discoveries back the discoveries of Kurniawan (2020), who expressed Growth/profit that sSales development does not have a critical affect on Venture Opportunities/IOS. The more positive the benefit development esteem does not continuously ensure an increment within the IOS esteem. Companies with tall development rates in benefits show that they can increment their operations, but they ought to too consider the presence of IOS, development tall benefit due to pharmaceutical companies may moreover involvement higher fetched burdens due to expanded request for wellbeing items and utilize of common assets. existing control. The comes about of the T test from the halfway test, the Resource Development comes about appear that it has no noteworthy impact or impact on Speculation



ISSN : 1979-9292

E-ISSN: 2460-5611

Opportunity Set'. These discoveries coincide with the hypothetical comes about of Kurniawan's inquire about (2020), which states that Resource Development has no critical impact on Speculation Opportunities/IOS.

Resources that have expanded development don't continuously ensure a great or beneficial IOS. Resource development appears that companies have more resources that can be utilized for speculation but cannot continuously be utilized viably to create superior IOS. Resources can be utilized to extend the company's generation capacity to meet the expanding request for pandemic-relevant pharmaceutical items. Whereas expanded generation can give short-term benefits, it does not essentially make beneficial IOS within the long term.

## **Effect of ROI on Investment Opportunity Set**

The comes about of the T test from the fractional test, gotten the comes about of Retrun On Speculation (ROI) which altogether have an impact or impact on the 'Investment Opportunity Set'. The comes about of these discoveries back hypothesis that Benefit by intermediary for ROI encompasses a noteworthy impact on IOS (Suduby and Rita, 2021). ROI is the proportion of the benefit produced by an speculation compared to the fetched of the speculation. In this case, a high ROI appears that the company has overseen to create great utilize of the venture and produce critical benefits. Amid the Covid-19 widespread, ROI appeared tall pharmaceutical companies had overseen their investments well and took advantage of market openings that risen amid the widespread. That's , When a company incorporates a higher return on investment/ROI, there are more openings to contribute. The comes about of the F test from the concurrent test show that all factors essentially increment IOS (Speculation Opportunity Set). Comparably, it can be concluded that a critical alter within the free parameter features a noteworthy affect on the Speculation Opportunity Set ('IOS').

#### **CONCLUSIONS**

Regarding this research, the researcher concludes as follows:

- 1. Sales growth shows no significant effect on IOS. This means that even though there was an increase in sales, it did not bring a significant change to the pharmaceutical company's IOS performance.
- 2. Earning Growth does not have a significant impact on IOS. So even though profit increased, IOS did not increase significantly.
- 3. Asset Growth does not significantly affect IOS. This means that even though there is an increase in assets it does not bring a significant change to the IOS performance of pharmaceutical companies
- 4. Return On Investment (ROI) has a significant influence on IOS. So the increasing ROI value will have a positive impact on IOS.
- 5. Overall Sales Growth, Earning Growth, Asset Growth and ROI in pharmaceutical companies simultaneously had a positive impact



ISSN : 1979-9292

E-ISSN: 2460-5611

on iOS during the Covid 19 pandemic. Related to this, the factor that has the most impact on company IOS performance is ROI, but Sales Growth, Earning Growth and Asset Growth also play an important role in determining iOS performance in IOS performance.

#### **Suggestions**

From the research that has been carried out, the researcher suggests the following:

- 1. For companies to maintain high ROI through an effective strategy in investment management. Companies must also increase Sales Growth, Earning Growth, and Asset Growth to maximize the positive impact on IOS. Companies must also stay abreast of the latest developments in the pharmaceutical industry to maintain their competitive advantage and improve IOS.
- 2. Suggestions for the next researcher to review additional factors that might affect IOS, for example looking at the impact of using technology or government policies on IOS. In addition, researchers can also compare these results with pharmaceutical companies in other countries to see whether the factors that influence IOS are similar or different.

#### **BIBLIOGRAPHY**

- Angraini, R., & Septiano, R. (2019). Pengaruh pertumbuhan laba dan likuiditas terhadap kualitas laba pada perusahaan manufaktur sektor karet dan batubara di kota padang. Academic Conference of Accounting J, 1(1), 129–140.
- Avis, M. (2020). Pengaruh Penjualan Dan Perputaran Kas Terhadap Return On Investment (ROI) Pada Perusahaan Farmasi Yang Terdaftar Pada Bursa Efek Indonesia (BEI). Jurnal Profiet, 4(1), 209–217.
- Ghozali, I. (2016). Aplikasi analisis multivariete dengan program IBM SPSS 23.
- Kalbuana, N., Utami, S., & Pratama, A. (2020). Pengaruh Pengungkapan Corporate Social Responsibility, Persistensi Laba dan Pertumbuhan Laba Terhadap Manajemen Laba Pada Perusaaan Yang Terdaftar di Jakarta Islamic Index. Jurnal Ilmiah Ekonomi Islam, 6(2), 350–358.
- Kurniawan, E. (2020). DETERMINAN INVESTMENT OPPORTUNITY SET DAN FREE CASH FLOW SEBAGAI PEMODERASI. Kinerja, 2(02), 135–148.
- Kusumawati, D., & Safiq, M. (2019). Analisis Faktor–Faktor Yang Mempengaruhi Investment Opportunity Set Dan Implikasinya Terhadap Return Saham. Jurnal STEI Ekonomi, 28(01), 1–27.
- Lisiantara, G. A., & Febrina, L. (2018). Likuiditas, leverage, operating capacity, profitabilitas, sales growth sebagai preditor financial distress (studi

# **R**

# JURNAL IPTEKS TERAPAN Research of Applied Science and Education V17.i3 (535-543)

ISSN : 1979-9292

E-ISSN: 2460-5611

- empiris pada perusahaan manufaktur yang terdaftar di bursa efek indonesia tahun 2013-2016).
- Mahdiana, M. Q., & Amin, M. N. (2020). Pengaruh profitabilitas, leverage, ukuran perusahaan, dan sales growth terhadap tax avoidance. Jurnal Akuntansi Trisakti, 7(1), 127–138.
- Nadhifah, M., & Arif, A. (2020). Transfer pricing, thin capitalization, financial distress, earning management, dan capital intensity terhadap tax avoidance dimoderasi oleh sales growth. Jurnal Magister Akuntansi Trisakti, 7(2), 145–170.
- Pasaribu, U., Nuryartono, N., & Andati, T. (2019). Pengaruh faktor internal dan eksternal perusahaan terhadap nilai perusahaan. Jurnal Aplikasi Bisnis Dan Manajemen (JABM), 5(3), 441.
- Purnama, D. (2017). Pengaruh profitabilitas, leverage, ukuran perusahaan, kepemilikan institusional dan kepemilikan manajerial terhadap manajemen laba. Jurnal Riset Keuangan Dan Akuntansi, 3(1).
- Purwaningrum, S., & Filianti, D. (2020). Determinan pertumbuhan aset perusahaan asuransi jiwa syariah di Indonesia periode 2013-2018. Jurnal Ekonomi Syariah Teori Dan Terapan, 7(5), 955–970.
- Rachdian, R., & Achadiyah, B. N. (2019).

  Pengaruh Basic Earnings Power (BEP),
  Market Value Added (MVA), Dan
  Return On Investment (ROI) Terhadap
  Return Saham. Nominal: Barometer
  Riset Akuntansi Dan Manajemen, 8(2),
  239–254

Saputri, N., Ruchjana, B. N., & Hasbullah,

- E. S. (2020). Penerapan Model Regresi Data Panel pada Faktor Fundamental dan Teknikal Harga Saham Sektor Industri Real Estate. KUBIK: Jurnal Publikasi Ilmiah Matematika, 5(1), 10– 19.
- Sari, D. I. (2020). Pengaruh Quick Ratio Total Asset Turnover Dan Return On Investment Terhadap Harga Saham. Balance: Jurnal Akuntansi Dan Bisnis, 5(2), 123–134.
- Septiano, R., Aminah, S., & Sari, L. (2022).

  Pengaruh Pertumbuhan Laba Dan Likuiditas Terhadap Kualitas Laba Perusahaan Manufaktur Industri Dasar Dan Kimia Yang Terdaftar Di Bursa Efek Indonesia 2017-2020. Jurnal Inovasi Penelitian, 2(10), 3551–3564.
- Sudibyo, N. D. K., & Rita, M. R. (2022). Determinan Peluang Investasi di Sektor Farmasi yang Terdaftar di BEI Periode 2015-2019. Jurnal Riset Akuntansi Dan Keuangan, 10(1), 59–70.
- Wiyono, G. (2020). Merancang penelitian bisnis dengan alat analisis SPSS 25 & SMARTPLS 3.2. 8.
- Wulanningsih, S. (2021).Pengaruh Investment Opportunity Set. Perusahaan dan Pertumbuhan Profitabilitas terhadap Nilai Perusahaan (Studi Empiris Pada Perusahaan Property dan Real Estate di Bursa Efek Indonesia 2014-2018). tahun Universitas Negeri Padang.

